



Founded in 1946 by Chaudhary Raghavendra Singh, DLF started with the creation of 22 urban colonies in Delhi. In 1985, the company expanded into the then-unknown region of Gurugram, creating exceptional living and working spaces for the new Indian. Today, DLF is the largest publicly listed real estate company in India, with residential, commercial, and retail developments in 15 states and 24 cities.



1/5

years of trust, growth and innovation

336.3

million sq. ft delivered

Residential

300.9

million sq. ft of residential portfolio

Offices

32.1

million sq. ft of Grade A office spaces

Retail

4.2

million sq. ft of retail spaces

Hospitality

83.7

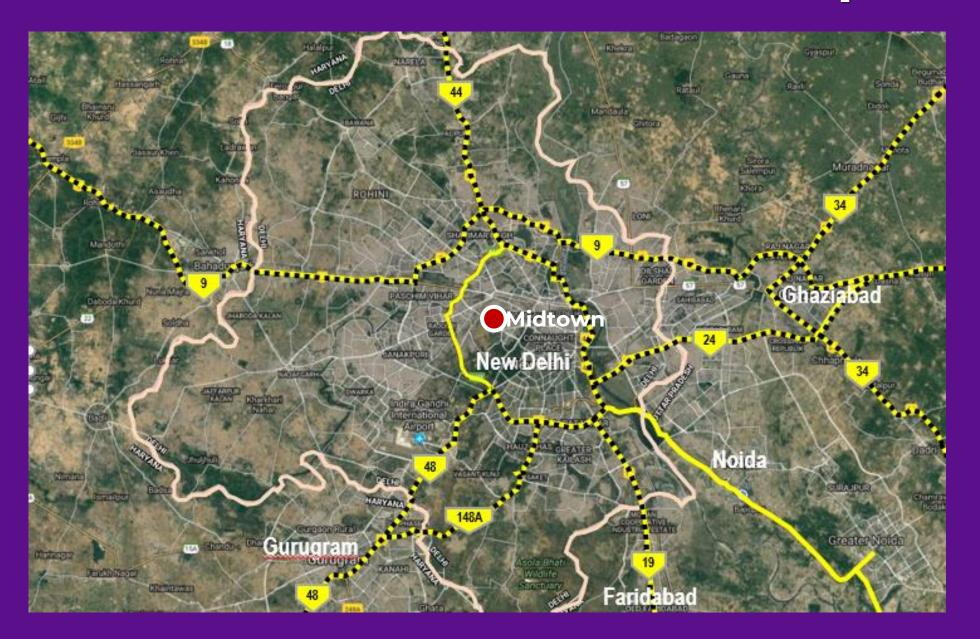
hectares of sprawling open spaces

DLF MIDTOWN

WEST DELHI

All information, images and visuals, design and drawings, plans or sketches are only representative, an architect's impression, or artistic renderings and not to scale. Nothing contained herein intends to constitute a legal offer and does not form part of any legally binding agreement. Recipients/ viewers are advised to exercise their discretion in relying on the information provided and are requested to verify all the details, specifications, including areas, amenities and facilities, services, payment plans and other relevant terms independently with the Promoter (DLF Urban Pvt. Ltd.), have thorough understanding of the same and take appropriate advice prior to concluding any decision for buying in the Project. Registration No. DLRERA2021P0007 available at www.rera.delhi.gov.in. For more information please visit - www.dlfmidtown.dlf.in. Project address - 15, Shivaji Marg, New Delhi-110015. *Taxes and statutory charges extra as applicable and terms and conditions apply.

DLF Midtown Location – Heart of the Capital



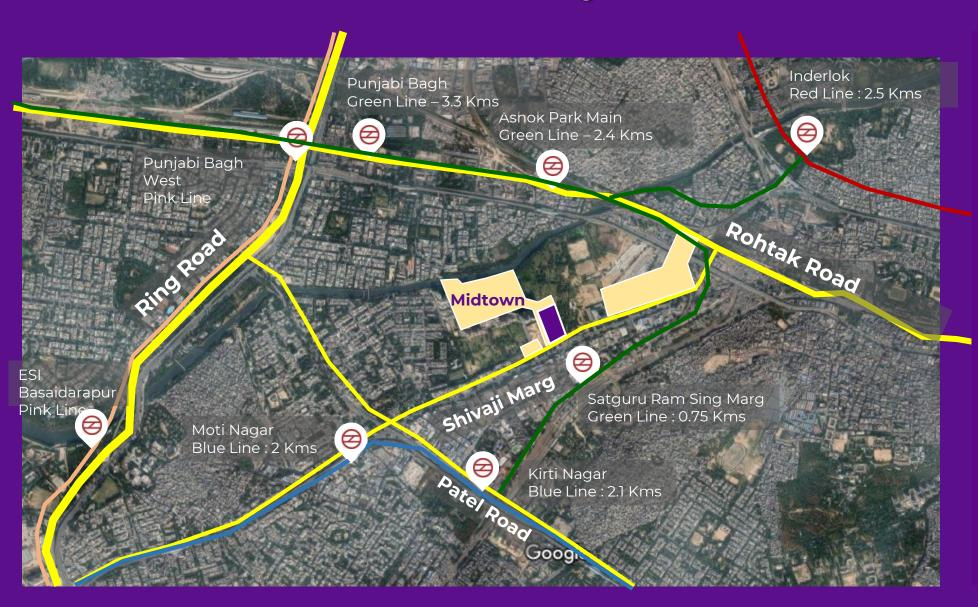
Located in the heart of India's Capital City

One of the most vibrant neighborhoods of Delhi NCR

KEY DISTANCES

Karol Bagh 4.9 KM
Netaji Subhash Place 6.4 KM
New Delhi Railway Stn. 8.2 KM
Connaught Place 10.3 KM
IGI Airport 25 KM
Cybercity, Gurugram 27.5 KM

DLF Midtown – Connectivity



On proposed 60 M wide Shivaji Marg (As per Masterplan)

Good connectivity with rest of the city through Patel Road Rohtak Road Ring Road

Surrounded by 4 metro lines (Blue, Green, Red, Pink)

5 Metro stations within 3 KM





SOCIAL INFRASTRUCTURE

SCHOOLS AND UNIVERSITIES

- SBM School 0.9km
- Springdales School, Kirti Nagar 2.8km
- Hansraj Model School 5.4km
- Faith Academy 5.9km
- Springdales School, Pusa Road 6.7km
- Bal Bharti, Pusa Road 6.8km
- Ramjas School, Pusa Road 7.0km
- Delhi University, North Campus 7.0km
- St. Columba's School 9.1km
- Convent of Jesus and Mary 9.1km

SHOPPING CENTRES AND MALLS

- Epicah Mall 2.3km
- Delhi Mall 3.2km
- Shivaji Place, District Centre 4.4km
- Shopping Centre Ranibagh,
 - Pitampura 5.9km
- Karol Bagh 6.1km
- Pacific Mall 6.2km
- Netaji Subhash Place 6.3km
- Janakpuri District Centre 9.1km
- Chandni Chowk 9.2km
- Connaught Place 10.3km

HOSPITALS AND MEDICAL FACILITIES

- Apollo Cradle, Moti Nagar 1.8km
- Kalra Hospital, Kirti Nagar 2.7km
- MGS Hospital, West Punjabi Bagh 4.5km
- Maharaja Agrasen Hospital, West Punjabi Bagh 4.6km
- Apollo Spectra Hospital, Rohtak Road 4.7km
- BLK Super Specialty, Pusa Road 5.5km
- Sir Ganga Ram Hospital 6.7km
- Delhi Hearth and Lung Institute 7.3km
- Deen Dayal Upadhyaya Hospital 7.8 km
- Ram Manohar Lohia Hospital 8.7 km

GET READY FOR THE GRAND UNVEIL

ONE MIDTOWN

All information, images and visuals, design and drawings, plans or sketches are only representative, an architect's impression, or artistic renderings and not to scale. Nothing contained herein intends to constitute a legal offer and does not form part of any legally binding agreement. Recipients/ viewers are advised to exercise their discretion in relying on the information provided and are requested to verify all the details, specifications, including areas, amenities and facilities, services, payment plans and other relevant terms independently with the Promoter (DLF Urban Pvt. Ltd.), have thorough understanding of the same and take appropriate advice prior to concluding any decision for buying in the Project. Registration No. DLRERA2021P0007 available at www.rera.delhi.gov.in. For more information please visit - www.rera.delhi.gov.in. For more information please visit - www.dlfmidtown.dlf.in. Project address - 15, Shivaji Marg, New Delhi-110015. *Taxes and statutory charges extra as applicable and terms and conditions apply.



Artistic Impression Of ONE MIDTOWN Elevation



Artistic Impression Of ONE MIDTOWN Elevation

Wake up to birdsong and overlook green views



Outdoor spaces and more, for the well-being of the entire family



Dedicated multi-level clubhouse

Restaurant | Café | Alfresco Dining Bar | Card Room | Spa | Salon









Fully-Equipped For Your Lifestyle Needs

Gymnasium | Multipurpose Room | Kids Club Game Room | Convenience Store











5-Zone Infinity Edge Swimming Pool

Infinity Edge | Lap pool | Kids Pool | Lounge Pool Pool Tree Garden | Pool Side Cabanas | Poolside Juice Bar



Professionally Managed 5-Tier Security And Secured Covered Car Parking

24x7 CCTV Camera Surveillance | Automated Boom Barriers
Quick Response Team | Entrance Tower Lobbies Manned Round The Clock
Video Phone Outside Apartment Main Door

RFID Based Access Controlled Parking | Shuttle Elevators For Secure Access From Parking

Arrival Experience

Landscaped covered drop off for each tower
Air-conditioned double height tower entrance lobby
Hi speed elevators – 4 m/s









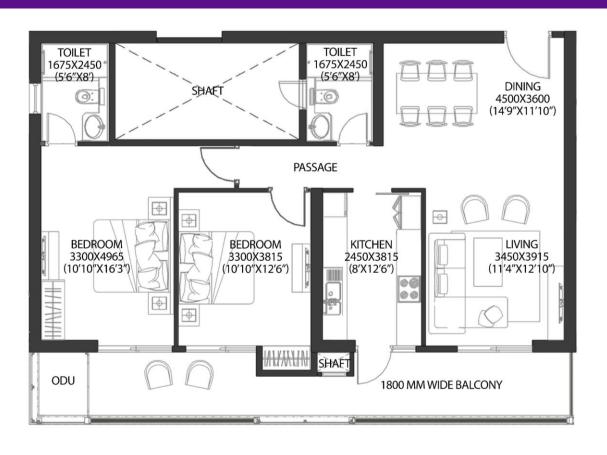
MASTER LAYOUT



All information, drawings, plans, design, landscape, services are only representative images, indicative and artistic impression. The specifications, dimensions, areas, common areas, amenities and facilities, nomenclatures and other details of the Project will be as per the Agreement. Not to scale. For more information please visit - www.dlfmidtown.dlf.in. Registration No. DLRERA2021P0007.

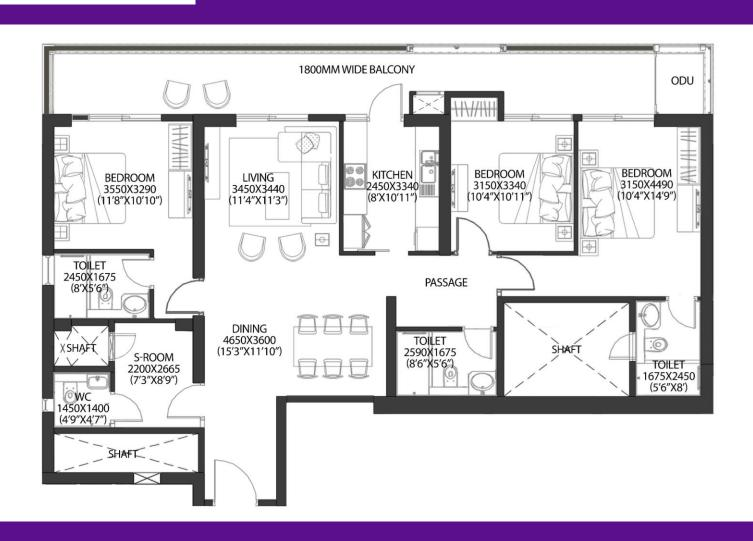
TYPICAL APARTMENT PLAN

2 BHK



TYPICAL APARTMENT PLAN

3 BHK



TYPICAL APARTMENT PLAN

4 BHK



SPACIOUS 2, 3, 4 BEDROOM APARTMENTS

With Elevated Lifestyle including

- o Imported Marble Flooring in Living, Dining
- Bedrooms with Laminated Wooden Flooring and Modular Wardrobes
- Fully loaded Modular Kitchen with appliances Refrigerator, Washing Machine,
 Dish Washer, Microwave, Oven, Hob, Chimney
- VRF Air Conditioning
- Washrooms with Glass Shower Partition and Medicine Cabinet
- Expansive Balconies with Laminated Glass Railing

APARTMENT SPECIFICATIONS

Living/ Dining/ Lobby/Passage

Floor Imported marble

Wall Acrylic emulsion paintCeiling Acrylic emulsion paint

Bedrooms

Floor Laminated wooden flooring

WallCeilingWardrobesAcrylic emulsion paintModular wardrobes

Kitchen

Floor Vitrified tiles

Wall
Dado (as per design)
Ceiling
Acrylic emulsion paint

Counter Stone counter

Fittings and Fixtures Modu

Appliances

Modular kitchen, SS sink, CP fittings

Refrigerator, Washing machine, Dish washer,

Microwave, Oven, Hob, Chimney

(Whirlpool/ Siemens/ Bosch/ Samsung or

equivalent) Geyser, Exhaust fan

Balcony

Floor Vitrified tiles

Wall Exterior grade Paint

Railing SS/MS, and laminated glass railing

Utility/ S. Room

Floor Tiles

Wall Acrylic emulsion paint

Ceiling OBD

Master Toilet

Floor Imported marble

Wall Imported marble with medicine cabinet

Ceiling False ceiling

Counter Imported marble with below counter vanity

Fittings and Fixtures Glass shower partition

CP fittings, wash basin and EWC (Kohler/ Duravit/

<u>Grohe/ American Standard or equivalent)</u>

Appliances Geyser, Exhaust fan

APARTMENT SPECIFICATIONS

Other Toilet

Floor Imported marble

Wall Tiles with medicine cabinet

Ceiling False ceiling

Counter Imported marble with below counter vanity **Fittings and Fixtures** Glass shower partition (Except powder toilet)

CP fittings, wash basin and EWC (Kohler/ Duravit/

Grohe/ American Standard or equivalent)

Appliances Geyser, Exhaust fan

Doors

Main Door Polished veneer solid core door with

60 mins fire rating

Internal Door Painted frame with Painted flush doors

Toilet abutting S. Room

Floor Tiles Walls Tiles

Ceiling False ceiling

Fixtures CP fittings, sanitaryware (Parryware /

Jaquar/Johnson or equivalent)

Window/ External Glazing

Double glazed units with UPVC / Aluminum frames and shutters in living room and bedrooms Single glazed units with UPVC / Aluminum frames and shutters in kitchen, toilets and S. room (wherever applicable)

Electrical Fixtures and Fittings

Modular switches (Schneider/Legrand/Panasonic/Wipro/ Honeywell or equivalent) FRLS/ZHFR internal wirings and ceiling light fixtures in balcony, kitchen and toilets Optical Network Terminal (ONT) in each apartment for data and TV connectivity Video Door Phone at main apartment door

APARTMENT SPECIFICATIONS

Airconditioning

VRF Airconditioning in living, dining, bedrooms, kitchen (Daikin/LG/Samsung/Carrier/Toshiba or equivalent)

Fire Fighting System

Fire fighting system with sprinklers, smoke detection system

OTHER SPECIFICATIONS

- o High speed Toshiba passenger elevators with a speed of 4m/sec in towers. Additional service elevator in each tower
- o Shuttle elevators from parking levels to main entrance lobby
- o Air-conditioned main entrance lobby and typical floor lobbies (except service lift lobby)
- o Rainwater Harvesting system
- o Recycled water from STP for flushing and irrigation
- o Provision for garbage chute in each tower
- o Structure designed for Zone 5 compliance i.e., Designed for 1 zone higher than the statutory requirement of Zone 4

Disclaimer – Specifications as mentioned are subject to marginal variations, which may be necessary during construction. Marble/ Granite/ Stone being natural material have inherent characteristics of color and grain variations. The brands of the equipment/ appliances/ goods and the specifications and facilities mentioned may change on account of non-availability thereof

KEY DESIGN CONSULTANTS

Concept Design

DP Consultants Pte Ltd, Singapore

Architect

Sikka Associate Architects

Landscape Design Concept

MPFP pllc, New York

Interior Design of Club, Amenities and Common Areas

Smallwood, Reynolds, Stewart, Stewart International, Ltd.

Architect of Record for Landscape Design

Integral Designs International Studio Pvt. Ltd

Traffic Design

Vertix Asia Pacific Pte Ltd, Singapore

Vertical Transport Consultancy

Soberman Engineering Co.

Structural Design

Optimal Consultancy Services Pvt Ltd

Structure Design Peer Review

Thornton Tomasetti

MEP Design

SEED Engineering Consultants Pvt Ltd

MEP Peer Review

Think BIM Technical Services Pvt Ltd

Cost Consultancy and Quantity Survey

Hill International Cost Consultancy (India) Pvt Ltd

Fire and Life Safety

Fyrprotek

Wind Engineering

RWDI Consulting Engineers Pvt Ltd

Green Building Consultant

Environmental Design Solutions Pvt Ltd

An Urban Lifestyle Like No Other!

All information, images and visuals, design and drawings, plans or sketches are only representative, an architect's impression, or artistic renderings and not to scale. Nothing contained herein intends to constitute a legal offer and does not form part of any legally binding agreement. Recipients/viewers are advised to exercise their discretion in relying on the information provided and are requested to verify all the details, specifications, including areas, amenities and facilities, services, payment plans and other relevant terms independently with the Promoter (DLF Urban Pvt. Ltd.), have thorough understanding of the same and take appropriate advice prior to concluding any decision for buying in the Project. Registration No. DLRERA2021P0007 available at www.rera.delhi.gov.in. For more information please visit - www.dlfmidtown.dlf.in. Project address - 15, Shivaji Marg, New Delhi-110015. *Taxes and statutory charges extra as applicable and terms and conditions apply.